


Purchase Date: / / Order/Customer Reference Number:\_

Thank you for choosing Sunnydaze Decor. We stand behind our brand and the quality of the items we sell. Replacement parts or products will be sent at our discretion within the 1-year warranty period. Proof of purchase, with the date of purchase as well as photos of the merchandise defect, must be provided. Photos are used to determine the cause of defects and for future quality control. Register your warranty at <a href="https://tiny.cc/SunnydazeWarranty">https://tiny.cc/SunnydazeWarranty</a> If you have any questions, comments or concerns, feel free to contact us by phone at 833-982-1977, by email: <a href="https://tiny.cc/SunnydazeContact">customerservice@sunnydazeContact</a>, or via our contact us page at <a href="https://tiny.cc/SunnydazeContact">https://tiny.cc/SunnydazeContact</a>

## SIGONELLA CAST ALUMINUM TABLE YUK-267

Read the assembly instructions carefully and follow the care instructions. Save this document for future reference. Assemble on a soft, clean surface to avoid scratching or damaging the finish.



Inspect packaging to ensure all parts are accounted for before disposing of packing materials.

No.	Parts		QTY.
Α		Leg	4
в		Panel	4
с		Tabletop	1
D		Spanner	1
Е		M8x35mm Grub Screw	12
F	0	Flat Washer	12
G		Split Washer	12
н		Nut	12
Ι	l	Нех Кеу	1

#### 🚹 WARNING 🥂

**CHOKING HAZARD** — This item contains small parts that can be swallowed by children. Keep children away during assembly.

### ! HELPFUL HINT

Sunnydaze Decor advises reading this manual fully, and assembling the item soon after purchase. Check that all parts are accounted for and familiarize yourself with the assembly before beginning.

#### Sunnydaze Decor

XG407

• •

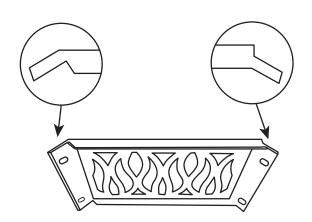
••

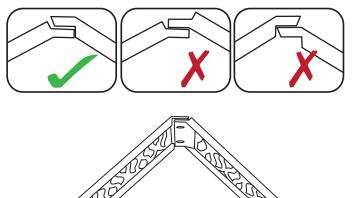
# ASSEMBLY

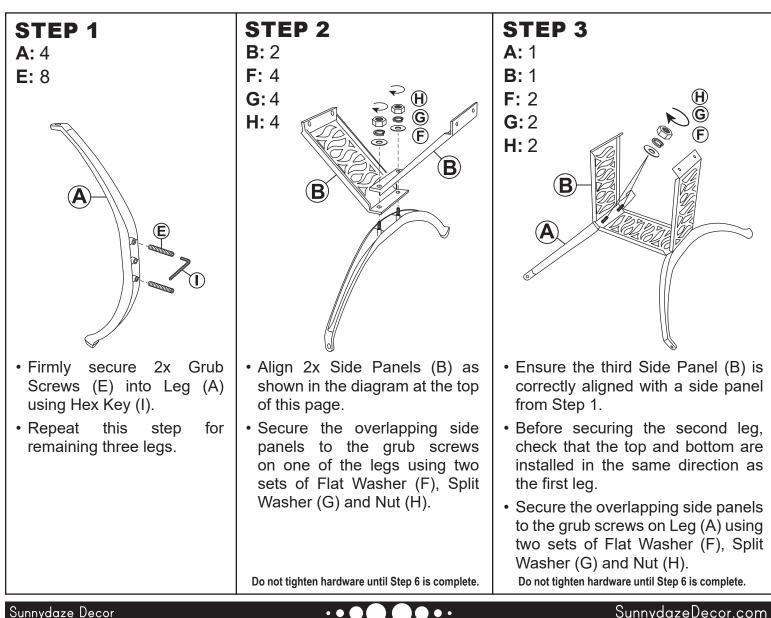
() IMPORTANT ()

Each side of Panel (B) is different.

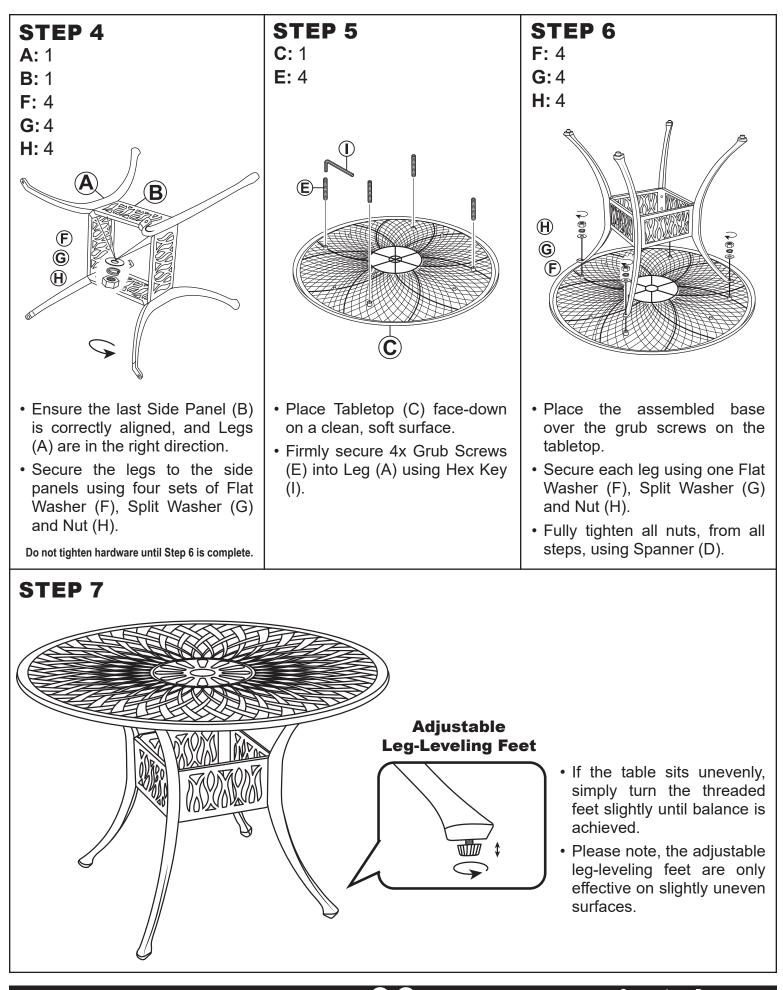
Pay attention to installation direction to ensure panels align correctly.







XG407



XG407

••

• •

# **Care & Maintenance**

**SAFE USE:** For residential use only. Only use on a flat, level surface.

**INSPECT:** Periodically check assembly points and tighten fittings as necessary.

**COVER:** When not in use, cover furniture with a breathable cover to help protect it from the harmful effects of sunlight, inclement weather, as well as dust build-up, and collecting debris.

**WINTER CARE & STORAGE:** During winter and freezing temperatures, move the furniture to a cool, dry indoor location. Covering while in storage will help prevent dust build-up.

**SCRATCHES:** The powder-coating on this product is tough & durable but, even under normal use, some scratching is inevitable. Scratches can be repaired with a rust-resistant paint.

**WARNING:** THE ONE-YEAR WARRANTY DOES NOT COVER DAMAGES OR DEFECTS CAUSED BY THE USE OF CHEMICAL TREATMENTS OR PROTECTIVE COATINGS.

# Cleaning

HAND-WASH ONLY

🖄 DO NOT USE BLEACH

 $\otimes$  do not use a pressure washer

Mix warm water with mild detergent. Use a soft cloth to hand-wash the furniture. Use a garden hose to thoroughly rinse away all soap residue. To prevent water spotting, dry with a soft, lint-free cloth.

#### 🚹 SAFETY STATEMENTS & WARNINGS 🕂

- Do not exceed the weight capacity of the furniture.
- Do not sit, stand, or climb on the table.
- Inspect hardware often and tighten loose hardware before use.
- Do not use harsh chemicals or abrasive materials to clean the furniture.

Any modification to the product or failure to follow recommended care will void the product warranty.

## **AWARNING!**

Manufacturer and seller expressly disclaim any and all liability from personal injury, property damage or loss, whether direct or indirect, or incidental, resulting from the incorrect attachment, improper use, inadequate maintenance, or neglect of this product.

Sunnydaze Decor

XG407

SunnydazeDecor.com

••

• •