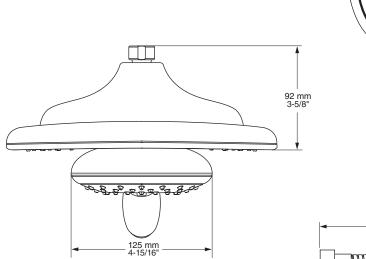


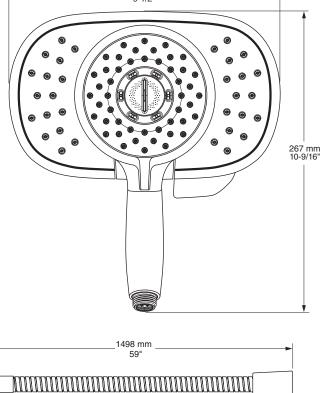
SPECTRA+ DUO™ 4-FUNCTION 2-IN-1 SHOWERHEAD

Centified by Island State of the Control of the Con

MODEL NUMBER:

□ 9038.254 Spectra+ Duo[™] 4-Function 2-in-1 Showerhead





GENERAL DESCRIPTION:

2-in-1 Showerhead adjusts from Drench to Sensitive to Powerwash® to Massage. Permanent built-in compensating flow control device. 1.8 gpm/6.8 L/min. maximum flow rate.

PRODUCT FEATURES:

Water Saving: WaterSense certified.

Pressure Compensating Flow Control Device: Provides consistent flow over a wide pressure range.

Variety of Spray Functions: Allows the user to select the spray function best suited to their needs.

SUGGESTED SPECIFICATION

2-in-1 Showerhead shall have 4 spray functions. 2-in-1 shall have a pressure compensating flow control device and check valve to prevent cross flow of hot and cold water. Fitting shall be American Standard Model # 9038.254.____.

© 2017 AS America, Inc. 8/17

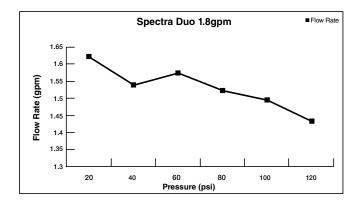


SPECTRA+ DUO™ 4-FUNCTION 2-IN-1 SHOWERHEAD

CODES AND STANDARDS

These products meet or exceed the following codes and standards:

ASME A112.18.1 CSA B125.1 EPA WaterSense



		Finish Options			
Due does		Polished Chrome	Brushed Nickel	Polished Nickel (PVD)	Legacy Bronze
Product Number	Description	002	295	013	278
9038.254	Spectra+ Duo™ 4-Function 2-in-1 Showerhead.				

Showerhead Accessories					
Product Number	Description				
1660.240	Standard Shower Arm and Flange				
1660.241	Modern Shower Arm and Flange				