PET STROLLER

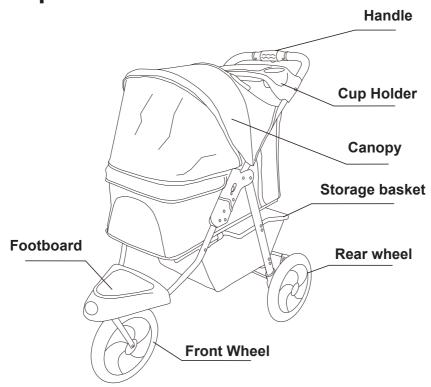
Installation instructions

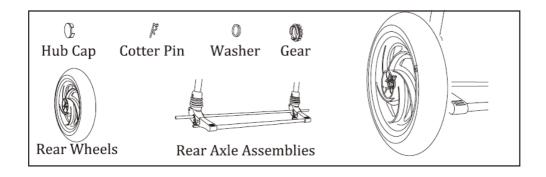
For Pets Only



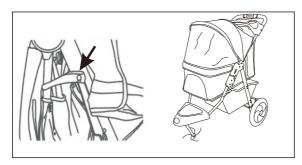
This is not a toy. Under no circumstances should this pet stroller be used by or for children. Esto no es un juguete. Bajo ninguna circunstancia este artículo debe ser utilizado por o para niños.

Components:

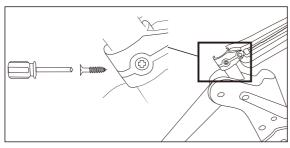




Assembly:

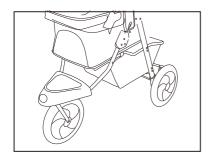


1. To open the stroller: release the folding hook as shown in the picture, lift the handlebar, unfold the stroller and make sure both joints are locked.

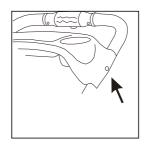


2. To install the canopy: Attach the plastic buckle on the pole and use the screws to secure it in place.


3. Install the rear wheel: Attach the gear, wheel, washer and insert the clip pin through the axle, then cover the wheel cap.



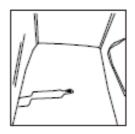
4. Attach the foot board by positioning it to the bottom and tightening screws.



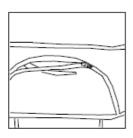
5. Attach the cup holder by snaping it into place.



6. To use the brake- step down to stop the stroller, and lift it up to release the brake.

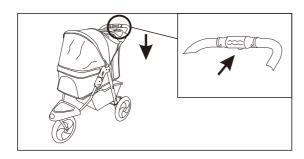


7. Attach the safety strap to your pets collar/harness.



8. Unzip the mesh to open the window.





9. To fold the stroller: unzip the canopy window first, then press the folding button to fold the stroller and fasten the folding hook.

WARNING

- This is not a toy. Under no circumstances should this pet stroller be used by or for children.
- Not intended to be used as a restraining device for aggressive animals.
- Do not leave your pet unattended while in the stroller.
- Do not use near an open or exposed flame.
- Do not leave pet unsupervised in stroller.
- This stroller is designed for one pet only. Do not place more than one pet in the stroller.
- Do not hang bags from handles, this could cause the stroller to become unstable.
- Do not use on escalator or stairs; always fold the stroller and carry it.
- Put on the brake whenever you park the stroller.
- Ensure stroller is completely vertical and check that all locks are engaged before placing pet in stroller.
- Do not exceed the maximum weight of 55 lbs.
- Failure to follow these warnings and the instructions could result in serious injury or death.

THIS PAGE INTENTIONALLY LEFT BLANK