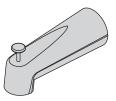


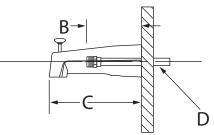
352TS Dia<sup>™</sup> Diverter Tub Spout Operation & Maintenance Manual



Model Number		Specifications
□ 352TS	Dia Diverter Tub Spout	7" diverter tub spout made from metal and plastic materials plated in standard polished chrome finish.
Modifications		Compliance
□ -stn	Satin nickel finish	-ASME A112.18.1/CSA B125.1
		Warranty
		<ul> <li>Limited Lifetime - to the original end purchaser in consumer installations.</li> <li>5 Years - for commercial installations.</li> </ul>
Note: Append	d appropriate -suffix to model number.	Refer to www.symmons.com/warranty for complete warranty information.

## Dimensions

Measurements		
А	Ø 2 1/2", 64 mm	
В	4 3/4", 121 mm	
С	7", 178 mm	
D	1/2"-14 NPT	



Required for Installation		
Teflon Tape		

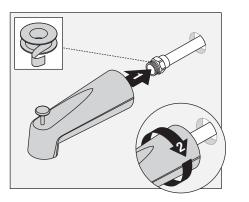
Note: Dimensions are subject to change without notice.



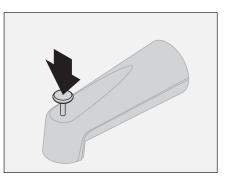
## 352TS Dia<sup>™</sup> Diverter Tub Spout Operation & Maintenance Manual

## Installation

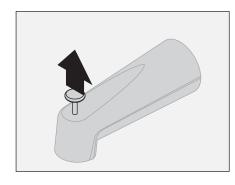
1) Install diverter tub spout onto 1/2" NPT stub out pipe. Turn clockwise to secure.



- Operation
- 1) Diverter lever in down position for tub spout operation.



2) Diverter lever in up position for shower operation.



## **Care and Cleaning**

1) Clean finished trim area with a soft cloth using mild soap and water or a non-abrasive cleaner and then quickly rinse with water.