

Sink Dimensions Dimensions: Ø14" x 5 1/2"

#### Features

- Solid Tempered Glass
- Vessel Sink
- 12mm Thickness
- 1 3/4" Drain Hole Size
- Without Overflow

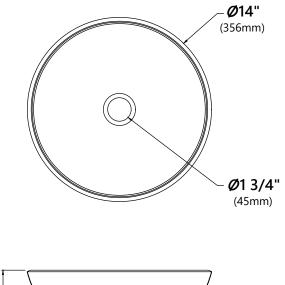
## CODES/STANDARDS:

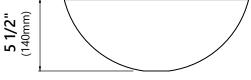
**Product Certification** cUPC certified, MASS Approved, ADA compliant

#### Warranty

Kraus Limited Lifetime Warranty see website for details www.kraususa.com









# Mounting Ring Dimensions

Overall Dimensions: Ø3 1/8" x 3/8"

#### Features

- Brass Construction
- Designed to Use with Above Counter Vessel Sinks without Overflow
- Fits Standard Drain Assembly without Overflow

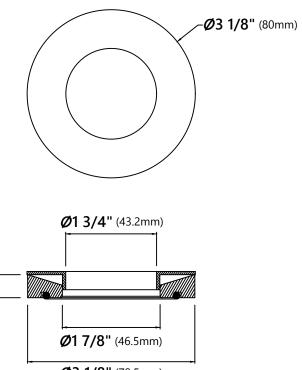
#### **Available Finishes**

- Chrome
- Gold
- Oil Rubbed Bronze
- Satin Nickel

#### Warranty

Kraus Limited Lifetime Warranty see website for details www.kraususa.com





Ø3 1/8" (79.5mm)

3/8" (11mm)

# **PU-10** Pop Up Drain w/o Overflow



Pop Up Dimensions Dimensions: 8 5/8" x Ø2 5/8"

#### Features

- Metal Construction
- Connection 1 1/4"
- Designed to Use w/ Above-Counter Vessel Sinks without overflow
- Fits Standard 1 3/4" Drain Opening

## **Available Colors**

- Satin Nickel
- Gold
- Oil Rubbed Bronze
- Chrome
- Brushed Gold
- Matte Black

CODES/STANDARDS: Product Certification

cUPC

### Warranty

Kraus Limited Lifetime Warranty see website for details www.kraususa.com

