Care and Maintenance

Dust with a soft, dry cloth.Do not use abrasive cleaner. To clean mirror, spray a small amount of glass cleaner onto a lint-free cloth and wipe mirror clean.

Notice

- * Please make sure that you have all parts indicated before you begin assembly of this item
- * This item should be assembled on a soft surface to prevent scratching the finish during assembly
- *This item may require periodic tightening

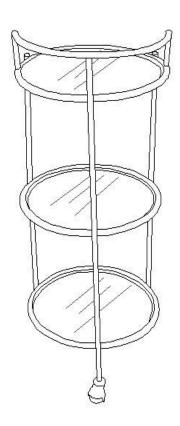
Part List and Hardware List

Piece	Description	Picture	Quantity
A	Top Shelf		1X
В	Thread Rod (8mmX25mm)	077))]	3X
С	Leg		6X
D	Middle Shelf		2X
Е	Wheel		3X
F	Mirror		3X
G	Thread Rod (8mmX45mm)		6X



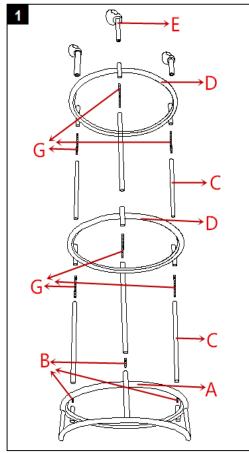
Model # FOX2554A

Product Dimensions: 31"W X 18"D X 30"H

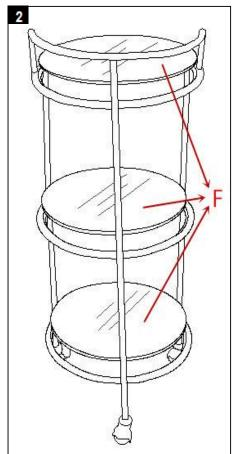


Preparation

Before beginning assembly of product, make sure all parts are present. Compare parts with package contents list and hardware contents list. If any part is missing or damaged, do not attempt to assemble the product. Estimated Assembly Time: 10 minutes.



Assemble the Top shelf(A) Long leg(C)
Middle shelf(D) and Wheel(E) together as shown in the picture.



Step 2 Carefully place the Mirror(F) onto the shelves.