

# **Sink Dimensions**

Dimensions: Ø17" x 6"

## **Features**

- Solid Tempered Glass
- Vessel Sink
- 19mm Thickness
- 1 3/4" Drain Hole Size
- Without Overflow

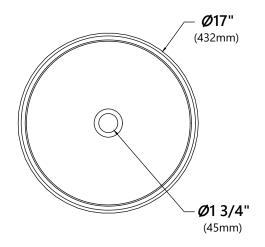
# CODES/STANDARDS:

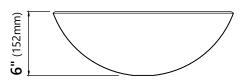
**Product Certification** 

cUPC certified, MASS Approved, ADA compliant



## Warranty





# **FVS-1007**

# Kräus SPECIFICATION SHEET

# Single Lever Vessel Bathroom Faucet

## **Faucet Dimensions**

Overall Height: 12 1/2" Overall Width: 2" Spout Height: 8 1/4" Spout Reach: 5 3/4"

#### **Features**

- Vessel Faucet
- Brass Body
- Lead Free Brass Waterway
- 25mm Ceramic Cartridge
- Single Hole Installation
- 29 1/4" Nylon Waterlines
- Coinslot Aerator
- Flow Rate 1.2gpm (4.5L/min) @ 60 psi
- Max Deck Thickness: 1 3/4"
- TPI of Aerator M16.5\*1

#### **Accessories Included**

- Hex Wrench
- Aerator Key

## **Optional Accessories**

• Pop Ups PU-10 and PU-12

## **Available Finishes**

- Chrome
- Satin Nickel
- Oil Rubbed Bronze
- Matte Black
- Spot Free Stainless Steel

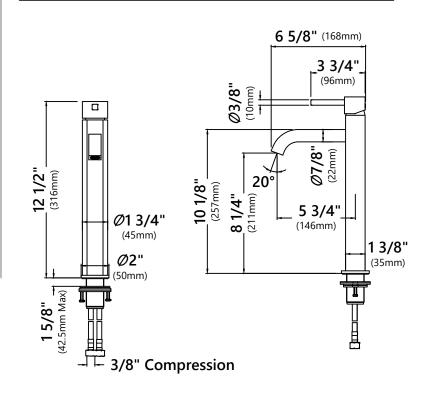
## **CODES/STANDARDS:**

## **Product Certification**

cUPC (ASME A112.18.1/CSA B125.1) NSF/ANSI Standard 61 and 372 certified by IAPMO AB1953, EPA, CAL GREEN, MASS, FTC, DOE, CEC, ADA

#### Warranty





# MR-1

# **Mounting Ring**



# **Mounting Ring Dimensions**

Overall Dimensions: Ø3 1/8" x 3/8"

## **Features**

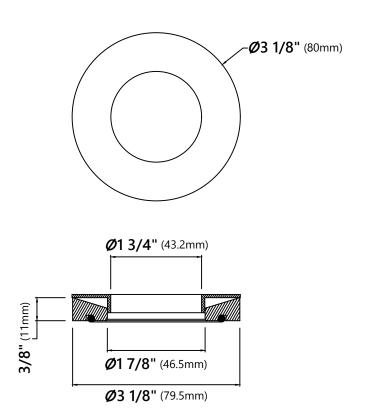
- Brass Construction
- Designed to Use with Above Counter Vessel Sinks without Overflow
- Fits Standard Drain Assembly without Overflow

## **Available Finishes**

- Chrome
- Gold
- Oil Rubbed Bronze
- Satin Nickel



# Warranty





# **PU-10**

# Pop Up Drain w/o Overflow

## **Pop Up Dimensions**

Dimensions: 8 5/8" x Ø2 5/8"

## **Features**

- Metal Construction
- Connection 1 1/4"
- Designed to Use w/ Above-Counter Vessel Sinks without overflow
- Fits Standard 1 3/4" Drain Opening

## **Available Colors**

- Satin Nickel
- Gold
- Oil Rubbed Bronze
- Chrome
- Brushed Gold
- Matte Black

# CODES/STANDARDS:

**Product Certification** 

cUPC

## Warranty



